#### **COMMUNITY JUSTICE UNIT** Report to the Mayor's Office of Criminal Justice and the NYC Council JULY 1, 2020 - JUNE 30, 2021

The Community Justice Unit (CJU) shares the Cure Violence (CV) philosophy; that violence can be curtailed with early intervention and community engagement. Our work empowers communities impacted by gun violence to develop proactive strategies to reduce violence through providing holistic legal representation to underserved communities throughout the five boroughs of New York City. In addition to legal counsel, the CJU conducts extensive community outreach, including providing legal clinics and Know Your Rights trainings at 21 Cure Violence/Crisis Management partner locations and the catchment areas they serve.

#### Current partners include:

- RTG: Release the Grip North
- RTG: Release the Grip South
- S.O.S Bedstuy
- S.O.S Crown Heights
- S.O.S Morrisania
- S.O.S South Bronx
- True2Life
  Wright St.

- B.R.A.G West Bronx
- B.R.A.G North Bronx
- B.R.A.G North West Bronx
- 696 BuildQueensBridge
- Street Corner Resources, Central Harlem
- S.A.V.E: Stand Against Violence East Harlem
- BIVO: Brownsville In Violence Out

- Life Camp, Inc.
- Man Up! Inc.
  - East NY Sutter
  - East NY Van Siclen
- Operation HOOD
- Rock Safe Streets
- GMACC: Gangstas Making Astronomical Community Changes Inc.
  - Church Ave.
  - Myrtle Ave.

In addition, the CJU will expand its work to include the 8 additional CV/CMS sites being added in the Bronx, Brooklyn, and Queens over the next year.

#### Future partners:

- 43rd Precinct: Soundview (Bronx)
- 49th Precinct: Morris Park(Bronx)
- 69th Precinct: Canarsie (Brooklyn)
- 70th Precinct: Midwood/Ditmas Park (Brooklyn)
- 103rd Precinct: Hollis/Jamaica (Queens)
- 105th Precinct: Queens Village/Cambria Heights (Queens)
- 114th Precinct: Woodside/Ravenswood Houses (Queens)
- 71st Precinct: Crown Heights/Wingate (Brooklyn)

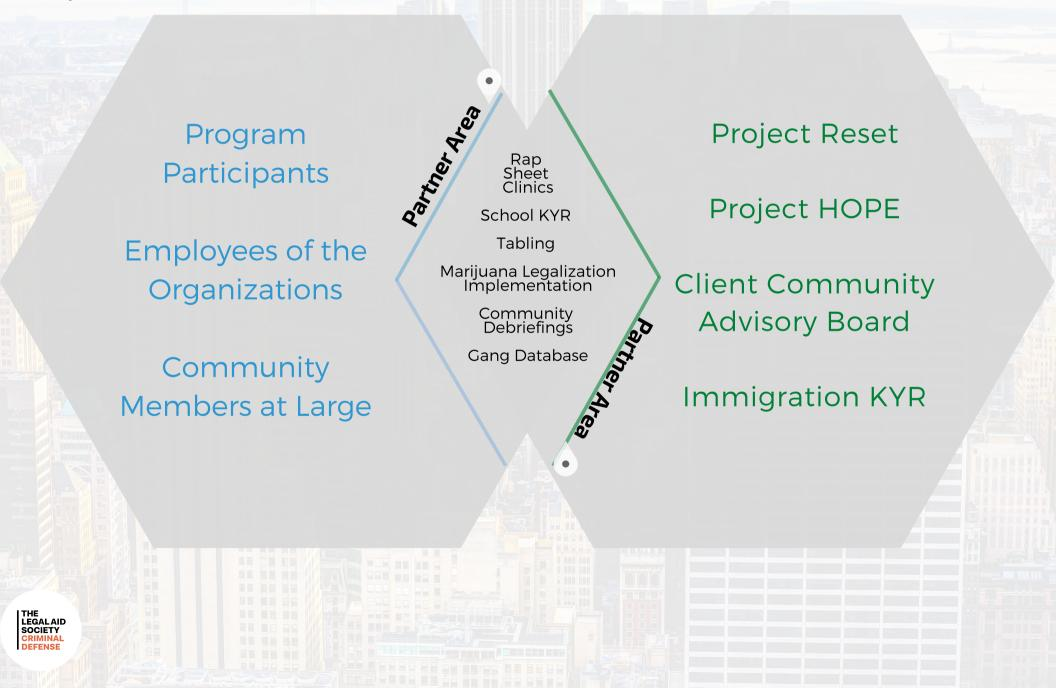


### **CURE VIOLENCE**

Provide legal services to Cure Violence sites across the city

#### **COMMUNITY ENGAGEMENT**

Citywide community engagement under a public health model



# **IMPLEMENTING THE CV MODEL**

**Changing Community Norms Interrupting Transmission Reducing Highest Risk MODEL GOALS: MODEL GOALS: MODEL GOALS: Prevent Retaliations:** Assess Highest Risk: Mediate Conflicts: Change Behavior: **Keep Conflicts Cool Provide Treatment CJU ROLE: CJU ROLE: CJU ROLE:** Vertical Representation Model: Provide support to CV Connect CV partner agencies, partner agencies and Challenge policies participants intermediary community members and participants to social/legal role between communities services communities and law enforcement database)

#### **SERVICES PROVIDED**

Safe Surrenders 24/7 Hotliners "Good Call " Hotline **Emergency Legal Support** 



### **SERVICES PROVIDED**

**Rap Sheet Clinics** Job Fairs/Employment Training **Clean Slate** Access to Benefits (Housing, Disability, Education, Healthcare) Case Closed - Record Sealing Immigration Issues Court Information/Legal Advice

Respond to Shootings: Organize Community; Spread Positive Norms

**Amplify Community Voices:** negatively impacting (e.g. MJ reform, gang

### **SERVICES PROVIDED**

Shooting Responses Know Your Rights Events Community Events (Tabling) Policy Advocacy/Reform Awareness Campaigns Pathways to College **Gun Violence Awareness** 

### FROM JULY 1, 2020 - JUNE 30, 2021 THE CJU:

## **PROVIDED OVER 4,300** SERVICES

Including: **2,355** services to **Cure Violence** partner organizations and **1,966** to non-affiliated **community members** throughout New York City.



PEOPLE RECIVING CJU SERVICES



### HOSTED 50 COMMUNITY EVENTS

#### Including but not limited to:

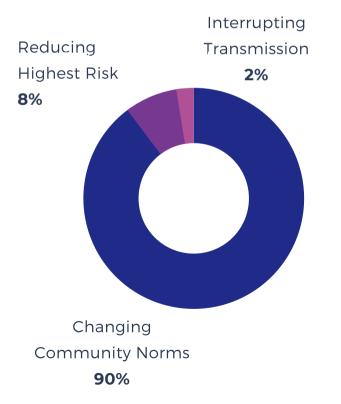
- Know Your Rights trainings
- Legal Clinics
- Gun Awareness Campaigns,
- Gang Database workshops
- Other Virtual Events.

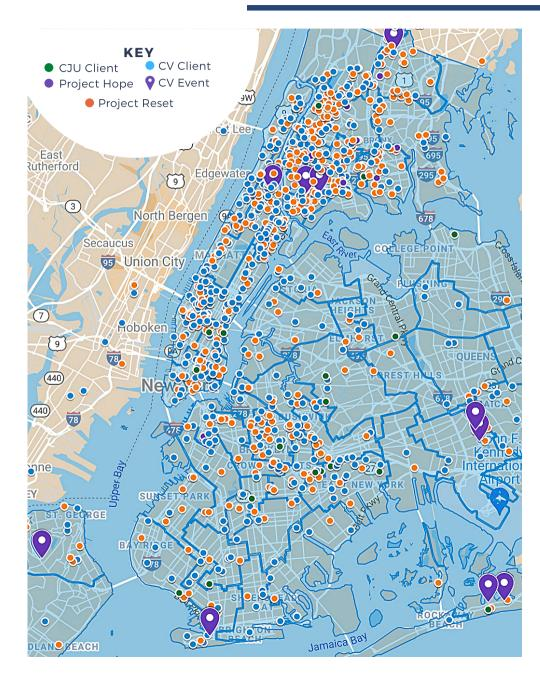
### FROM JULY 1, 2020 - JUNE 30, 2021 THE CJU:

### SERVED 370 program participants

- 34 Project HOPE
- 336 Project RESET

# SERVICES BY CATEGORY





**AREAS WE SERVE** 



# BROOKLYN COMMUNITY Forum

Over the last few months, the CJU began to organize a Brooklyn Community Forum, where youth in our catchment communities meet on zoom with the CJU and and other LAS attorneys from the Brooklyn Criminal Defense Practice to learn about what they do. During this forum they can ask any questions they may have about the Criminal Justice system and talk about what obstacles they overcame to be where they are today. The goal is to create a cross between Career Day and a Know Your Rights session, where community youth find inspiration and can encouragement.

Over the course of the sessions the CJU has hosted so far, a few youth have expressed an interest in becoming lawyers, surgeons, etc. - and the CJU hopes to provide these young people with real life role models who can motivate them.

The Brooklyn Community Forum events connect public defenders with the youth in the communities they serve and are innovative activities that help the CJU, and the Legal Aid Society more broadly, remain engaged with our Cure Violence community partners and their participants during this remote working period.

# THE LEGAL AID SOCIETY Justice in Every Borough. TOUTH COMMUNITY FORUM COMMUNITY FORUM





# GUN VIOLENCE AWARENESS MONTH

This year during the June Gun Violence Awareness Month, the CJU hosted a speaker series in collaboration with our community partners. Believing in the strength and effectiveness of community engagement, members from B.R.A.G., Life Camp, Operation H.O.O.D., True2Life, SAVE, SOS, BIVO, and Man Up joined the CJU team to discuss interrupting violence and keeping NYC safe by inspiring young people to forgo street conflicts and take charge of their lives.

As quoted to the Gothamist in a June article recognizing the CJUs efforts to promote Gun Violence Awareness Month, "As we struggle with gun violence, the answer is community engagement and funding for programs, not more NYPD officers," -Nefertiti Ankra-Lashley, a senior staff attorney with the CJU

> THE LEGAL AID SOCIETY

# CONTINUED INVOLVEMENT IN The community

Over the course of the year, Man Up started a 500x5 Man Challenge. This initiative was created as a way to get at least five hundred people in each borough to combat gun violence in their neighborhoods and to be positive male forces in their respective communities. In support of this great effort, a member of the CJU continues to attend meetings every Wednesday.

In addition, earlier in the year, the CJU began hosting classes at Brownsville In, Violence Out (BIVO). These classes are aimed at teaching participants and community members about the criminal judicial system and all its workings in New York City and have continued participation from CJU staff.





# CJU SERVICES DURING COVID - 19



As with many organizations throughout New York City, the COVID-19 pandemic has continued to create new challenges and demands faced by the communities the CJU serves. Coronavirus infection rates continue to present as higher in Latinx and Black communities and these groups represent the highest demographics in the catchment areas we serve.

Over the last year, the need for immediate resources and services has increased and in response, the CJU has adapted the delivery of its legal services to meet the needs of those affected by the COVID-19 pandemic. The CJU team created directories for emergency services covering immediate needs, including shelter and food, and longer-term needs such as access to youth programming and a holistic self-care guide for incarcerated people. These resources were shared with the Crisis Management System (CMS).

In addition, recognizing the urgency of remaining engaged across various communities, the CJU has increased its use of remote technology to keep in contact with CMS sites, participants, and community members. Using tools such as Instagram Live and Zoom, the CJU continues to provide virtual Know Your Rights workshops, community forums, and legal intakes for community members that have specific legal issues, while maintaining support and providing clients with COVID-19 resources.

Legal Aid Society Community Justice Unit	Service Area #1	Service Area #2	FY 21	
July to Sept 2020	CV Prog	Community & CV		
Legal Services	Participants	Partner	Quarter Total	Year to Date
Level of Assistance				
Advice	15	288	303	303
Brief Services	19	450	469	469
External Referral	0	0	0	0
Internal Referral	0	0	0	0
Representation	15	28	43	43
Quarter Total	49	766	815	
Year to Date	49	766		815
Target	260	900		1160
Sub Case Type				
Benefits			0	0
Civil Rights			0	0
Consumer Law			0	0
Criminal	3	6	9	9
DAP			0	0
Education			0	0
Employment			0	0
Family Law			0	0
Health Law			0	0
Housing Law		15	15	15
Immigration	1		1	1
Prisoner's Rights			0	0
Project HOPE	1		1	1

Year to Date	49	766		815
Target	260	900		1160
	CV Prog	Community & CV		
Additional Matters	Participants	Partner	Quarter Total	Year to Date
# of Cases Referred Out	0	0	0	0
# of Cases Open	49	766	815	815
# of Cases Closed	49	766	815	815
Quarter Total	49	766	815	

Tax Law

Other/Miscellaneous

Quarter Total

Quarter Total Year to Date

		Service Area #3		
Event Type	Training	Legal Clinic	Other Events	Total
Tabling				0
Advice				0
RAP Sheet				0
Voter Registration				0
Intake/ Office Hours				0
UIM				0
Know Your Rights				0
Law Day				0
Other	2		8	10
Quarter Total	2	0	8	10
Year to Date	2	0	8	10
Target				26

Legal Aid Society Community Justice Unit	Service Area #1	Service Area #2	FY	21
Oct - Dec 2020	CV Prog	Community & CV		
Legal Services	Participants	Partner	Quarter Total	Year to Date
Level of Assistance				
Advice	1	292	293	596
Brief Services	90	939	1029	1498
External Referral	0	0	0	0
Internal Referral	0	0	0	0
Representation	19	43	62	105
Quarter Total	110	1274	1384	
Year to Date	159	2040		2199
Target	260	900		1160

Sub Case Type					
Benefits			5	5	5
Civil Rights				0	0
Consumer Law				0	0
Criminal			3	3	12
DAP				0	0
Education				0	0
Employment			3	3	3
Family Law			1	1	1
Health Law				0	0
Housing Law			3	3	18
Immigration				0	1
Prisoner's Rights				0	0
Project HOPE		10		10	11
Project Reset		52	1	53	145
Tax Law				0	0
Other/Miscellaneous		48	1258	1306	2003
	Quarter Total	110	1274	1384	
	Year to Date	159	2040		2199
	Target	260	900		1160

	CV Prog	Community & CV		
Additional Matters	Participants	Partner	Quarter Total	Year to Date
# of Cases Referred Out			0	0
# of Cases Open	110	1274	1384	2199
# of Cases Closed	110	1274	1384	2199
Quarter Total	110	1274	1384	
Year to Date	159	2040		2199

		Service Area #3		
Event Type	Training	Legal Clinic	Other Events	Total
Tabling			1	1
Advice				0
RAP Sheet				0
Voter Registration				0
Intake/ Office Hours				0
UIM				0
Know Your Rights				0
Law Day				0
Other			2	2
Quarter Total	0	0	3	3
Year to Date	2	0	11	13
Target				26

Legal Aid Society Community Justice Unit	Service Area #1	Service Area #2	FY 21	
Jan to March 2021	CV Prog	Community & CV		
Legal Services	Participants	Partner	Quarter Total	Year to Date
Level of Assistance				
Advice	29	542	571	1167
Brief Services	31	64	95	1593
External Referral	0	0	0	0
Internal Referral	0	1	1	1
Representation	111	2	113	218
Quarter Total	171	609	780	
Year to Date	330	2649		2979
Target	260	900		1160

Sub Case Type					
Benefits				0	5
Civil Rights				0	0
Consumer Law				0	0
Criminal				0	12
DAP				0	0
Education				0	0
Employment			1	1	4
Family Law			1	1	2
Health Law				0	0
Housing Law			4	4	22
Immigration				0	1
Prisoner's Rights				0	0
Project HOPE		2		2	13
Project Reset		105		105	250
Tax Law				0	0
Other/Miscellaneous		64	603	667	2670
	Quarter Total	171	609	780	
	Year to Date	330	2649		2979
	Target	260	900		1160

	CV Prog	Community & CV		
Additional Matters	Participants	Partner	Quarter Total	Year to Date
# of Cases Referred Out				
# of Cases Open	171	609	780	2979
# of Cases Closed	171	609	780	2979
Quarter Total	171	609	780	
Year to Date	330	2649		2979

		Service Area #3		
Event Type	Training	Legal Clinic	Other Events	Total
Tabling				
Advice				
RAP Sheet				
Voter Registration				
Intake/ Office Hours				
ULM				
Know Your Rights	2			2
Law Day				
Other	2		7	9
Quarter Total	4	0	7	11
Year to Date	6	0	18	24
Target				26

Legal Aid Society Community Justice Unit	Service Area #1	Service Area #2	FY 21	
April to June 2021	CV Prog	Community & CV		
Legal Services	Participants	Partner	Quarter Total	Year to Date
Level of Assistance				
Advice	76	827	903	2070
Brief Services	31	298	329	1922
External Referral			0	0
Internal Referral	1	1	2	3
Representation	106	2	108	326
Quarter Total	214	1128	1342	
Year to Date	544	3777		4321
Target	260	900		1160
Sub Case Type				
Benefits			0	5
Civil Rights		1	1	1
Consumer Law			0	0
Criminal	3	3	6	18
DAP			0	0
Education			0	0
Employment		4	4	8
Family Law			0	2
Health Law			0	0
Housing Law			0	22
Immigration			0	1
Prisoner's Rights			0	0
Tax Law			0	13
Other/Miscellaneous	211	1120	1331	1581
Quarter Total	214	1128	1342	
Year to Date	544	3777		4321
Target	260	900		1160

	CV Prog	Community & CV		
Additional Matters	Participants	Partner	Quarter Total	Year to Date
# of Cases Referred Out				
# of Cases Open	214	1128	1342	2122
# of Cases Closed	214	1128	1342	2122
Quarter Total	214	1128	1342	
Year to Date	544	3777		4321

#### Service Area #3

Event Type	Training	Legal Clinic	Other Events	Total
Tabling			6	6
Advice				
RAP Sheet				
Voter Registration				
Intake/ Office Hours				
MJU				
Know Your Rights	3			3
Law Day				
Other			17	17
Quarter Total	3	0	23	26
Year to Date	9	0	41	50
Target				26